

# LTLNE-300-N-D-FC-W | DATASHEET

## LED line light, direct, 300 mm length, near focusing, fan cooling, white, 6200 K





## **SPECIFICATIONS**

## **Lighting specifications**

Illumination area length	(mm)	300		
Illumination area height	(mm)	20		
Туре		direct		
Focusing		near		
Optimal working distance	(mm)	10-100		
Number of LEDs		42		
Light color, peak wavelength		white, 6200 K		
Spectral FWHM	(nm)	-		
Illuminance <sup>1</sup>	(klux)	n.a.		
Diffuser		yes		

## **Electrical specifications**

Supply voltage <sup>2</sup>	(V)	24	
Current <sup>3</sup>	(mA)	4000	
Power consumption	(W)	100	
Estimated MTBF <sup>4</sup>	(hours)	> 20000	
Connector		WEIPU SP1710/P9	
Included cable		CBLT007 included	

<sup>&</sup>lt;sup>1</sup> Measured at minimum working distance

- <sup>3</sup> With constant driving voltage
- <sup>4</sup> Drop tp 50% intensity @ 25°C

## **KEY ADVANTAGES**

#### High density LEDs.

## 3 types of projection lenses

Near field focusing (N), far field focusing (F), collimated (C).

## 3 opto-mechanical configurations

Lens only, coaxial illumination (CX) or with 45° mirror (MR).

## 2 cooling methods and power intensities

Passive or active with fans.

## Optional diffusive sheet (D) for illumination uniformity

Hot spots reduction when inspecting highly reflective surfaces.

LTLNE series are high power LED line illuminators designed for line scan applications. LTLNE series are available in three optomechanical versions: basic configuration with condensing lens, as coaxial line lights (CX) or integrating a 45° mirror (MR).

#### **Mechanical specifications**

Length	(mm)	340.0	
Width	(mm)	130.0	
Height	(mm)	40.0	
Mass	(g)	2500	
Clamping system	8x	M4 threaded holes	
Cooling method		fan	

#### **Environment**

Operating temperature	(°C)	0-40
Storage temperature	(°C)	-20-+60
Operating relative humidity	(%)	20-85, non condensing
Installation		Indoor use only

#### Eye safety

Risk group (CEI EN 62471:2010)	Risk group 2
RISK group (CEI EIN 0247 1.2010)	risk group z

## **COMPATIBLE PRODUCTS**

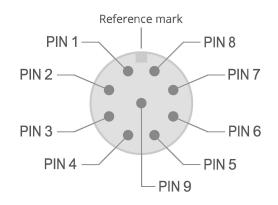
## Full list of compatible products available here.



A wide selection of innovative machine vision components.

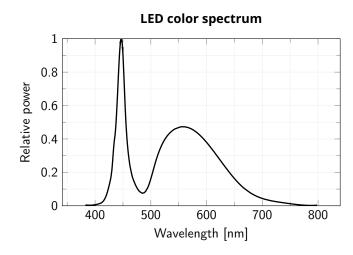


## **CONNECTOR PINOUT**

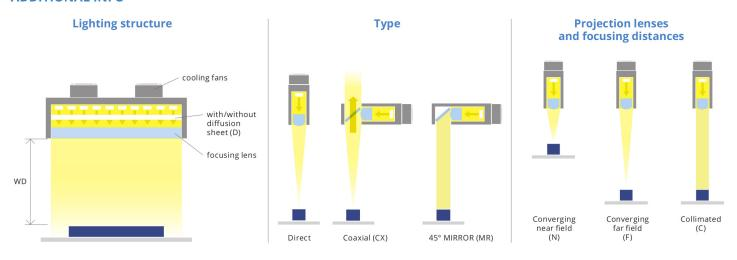


Pin	Function	Description	Cable color
1	LED+	Light supply: positive terminal	White
2	LED+	Light supply: positive terminal	Brown
3	LED-	Light supply: negative terminal	Green
4	LED-	Light supply: negative terminal	Yellow
5	NTC+	Thermal sensor input: positive terminal	Grey
6	NTC-	Thermal sensor input: negative terminal	Pink
7	FAN-	Fan supply: negative terminal	Blue
8	FAN+	Fan supply: positive terminal	Red
9		Not used	

Device side



## **ADDITIONAL INFO**



All product specifications and data are subject to change without notice to improve reliability, functionality, design or other. Photos and pictures are for illustration purposes only. Data are reported by design, actual lens performance may vary due to manufacturing tolerances.